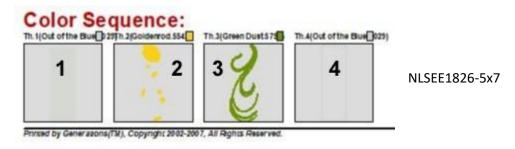
FSL-Lovely-Floral-Bookmarks-5x7-DAH-NLS

Instructions


These bookmarks are stitched on **one layer of water-soluble stabilizer**. When stitching the designs, it is important to use the same color thread in the **needle and bobbin**, as the bookmarks can be viewed from both sides. I stitched the background lace in white, but any color can be used, as long as the needle and bobbin thread match for each step in the Color Sequence Charts.



The Color Sequence Charts are below.

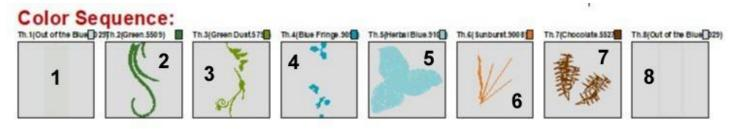


NLSEE1827-5x7




Printed by Generazons(TM), Copyright 2002-2007, All Rights Reserved.


NLSEE1828-5x7



NLSEE1829-5x7



NLSEE1830-5x7



Printed by Generations(TM), Copyright 2002-2007, All Rights Reserved.