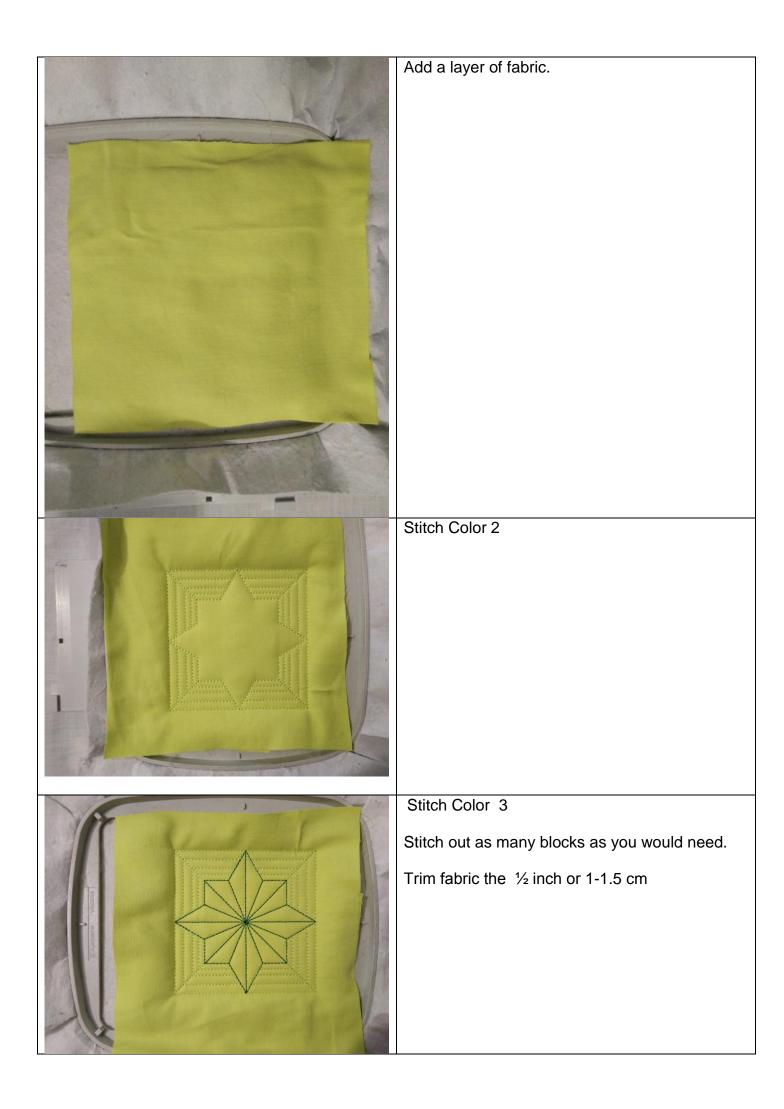
## Trapunto

This design can be used for pillows, blankets, wall panels, lunch mats, etc..

Hoop tear away stabilizer
Add a layer of batting
Stitch Color 1. Cut away the extra batting around the edge.






Also in my store



Put together blocks on the example of pillows.



I will make a pillow size 40x40 cm and will use blocks size 4x4 (10x10 cm) and 8x8 (20x20 cm)



Put the two right sides together.



Pin the two pieces of fabric together.




Using regular sewing machine, sew the two blocks together.





Press seams in each row in opposite directions.

Continue to sew the blocks according to your design.







I hope you enjoyed working with my embroidery design.

## Thanks for buying